

MODULAR PANELS

Project:	Туре:
Date:	Comments:

Modular Design, allows for full customization of fixture size and color, wattage, lumen output and color temperature

Shallow height, suitable for low depth ceiling

Available in high efficacy - 137lm/w; and high CRI - 92+ versions


Power Factor: 0.9

100-277V input voltage

Latest generation Samsung LED chips

Recommended drivers - Meanwell LPF Series






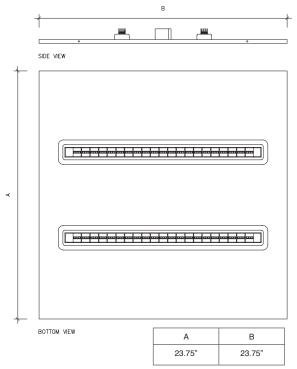


Model #	Size	Wattage	ССТ	Efficacy	CRI
TechoLED-2x2-MP-28-U-30-D-L-W-HE	2x2	28W	3000k	137lm/w	80+CRI
TechoLED-2x2-MP-28-U-40-D-L-W-HE	2x2	28W	4000k	137lm/w	80+CRI
TechoLED-2x2-MP-28-U-50-D-L-W-HE	2x2	28W	5000k	137lm/w	80+CRI
TechoLED-2x2-MP-28-U-30-D-L-W-C	2x2	28W	3000k	110lm/w	90+CRI
TechoLED-2x2-MP-28-U-40-D-L-W-C	2x2	28W	4000k	110lm/w	90+CRI
TechoLED-2x2-MP-28-U-50-D-L-W-C	2x2	28W	5000k	110lm/w	90+CRI

Ordering Guide	1	2	3	4	5	6		7	8	9	
1-FIXTURE	ID	2-SIZE		3-WAT	TAGE		4-COL	OR TEMPE	ERATURE	5-EFFICACY/CRI	
MP - Modu	ılar Panel	2x2 - 2x2 C -Custor		28 - 28 C - Cus			27 - 27 30 - 30 35 - 35 40 - 40 50 - 50	000K 000K 000K	able White	HE - High Efficacy, 137lm/W at 80+CF HC - High CRU - 1 at 92+CRI	RI
6-FINISH		7-MOUN	TING	8-OPTI	CS		9-EME	RGENCY			
W - White B - Black CC - Custo (provide RA			grid ceiling ant (aircraft cable) ce Mount		tandard Diffus			mergency o, 90 minut			







Accessories

S	Surface Mount Kit
P	Pendant Hanging Kit